

### **Disclaimer**



These materials have been prepared by PT Adaro Energy Indonesia Tbk (the "Company") and have not been independently verified. No representation or warranty, expressed or implied, is made and no reliance should be placed on the accuracy, fairness or completeness of the information presented or contained in these materials. The Company or any of its affiliates, advisers or representatives accepts no liability whatsoever for any loss howsoever arising from any information presented or contained in these materials. The information presented or contained in these materials is subject to change without notice and its accuracy is not guaranteed.

These materials contain statements that constitute forward-looking statements. These statements include descriptions regarding the intent, belief or current expectations of the Company or its officers with respect to the consolidated results of operations and financial condition of the Company. These statements can be recognized by the use of words such as "expects," "plan," "will," "estimates," "projects," "intends," or words of similar meaning. Such forward-looking statements are not guarantees of future performance and involve risks and uncertainties, and actual results may differ from those in the forward-looking statements as a result of various factors and assumptions. The Company has no obligation and does not undertake to revise forward-looking statements to reflect future events or circumstances.

These materials are for information purposes only and do not constitute or form part of an offer, solicitation or invitation of any offer to buy or subscribe for any securities of the Company, in any jurisdiction, nor should it or any part of it form the basis of, or be relied upon in any connection with, any contract, commitment or investment decision whatsoever. Any decision to purchase or subscribe for any securities of the Company should be made after seeking appropriate professional advice.

## The Adaro Group: Three Business Pillars for a Bigger and Greener business

Pursuing sustainable growth driven by the green economy



Stock ticker: **ADRO** 



Stock ticker: ADMR



Main operating pillar: pit-to-power integration to provide reliable and affordable energy

- Core thermal coal operations in Indonesia supported by the group's mining services and logistics contractors, and the Adaro Power business through PT Adaro Energy Indonesia Tbk (IDX: ADRO)
- Provides the cash flows that serve as the foundation to fund the Adaro Group's diversification strategy.

Growth pillar: metallurgical coal, and minerals and minerals processing for green economy

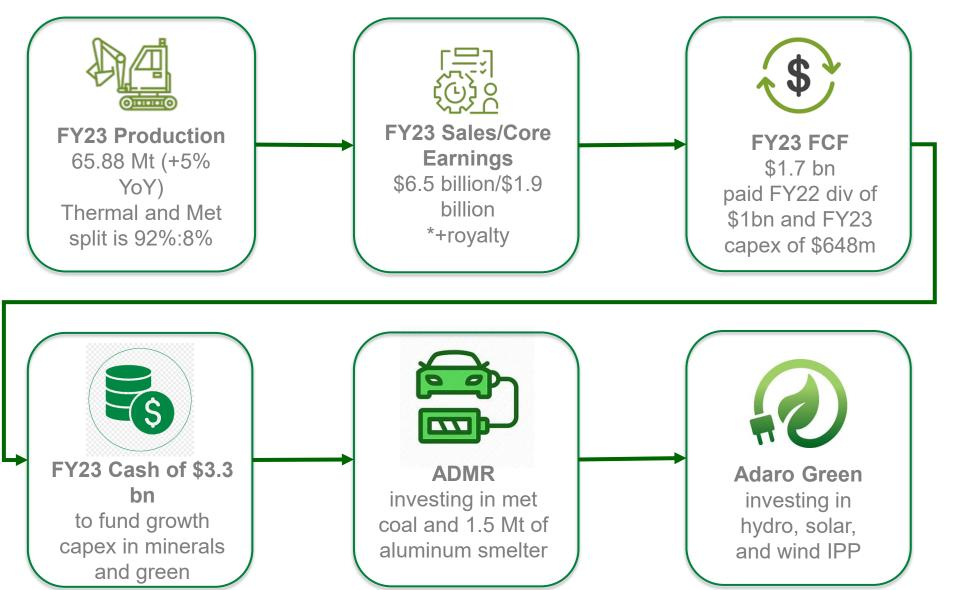
- Metallurgical coal operations in Indonesia through PT Adaro Minerals Indonesia Tbk (IDX: ADMR).
- Downstream processing of minerals for EV battery ecosystem in Indonesia through aluminum facility at Kaltara
- Through this pillar, Adaro Group is committed to achieve growth in a more sustainable manner.

Growth pillar: renewable energy to support downstream processing and diversification of Indonesia's energy mix

- Developing green energy sources: hydro, solar, wind – and continue to actively participate in tender of renewable power plants.
- Supplies the renewable energy requirement for green downstream processing.

## **Snapshot of the Adaro Group**





## **FY24 Guidance**

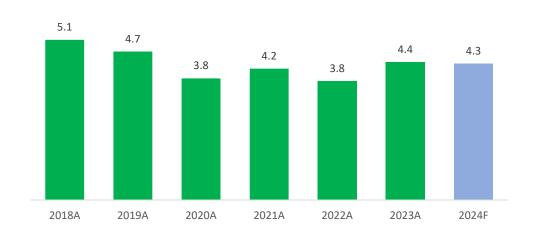
### provides cash to invest in EV value chain and renewables



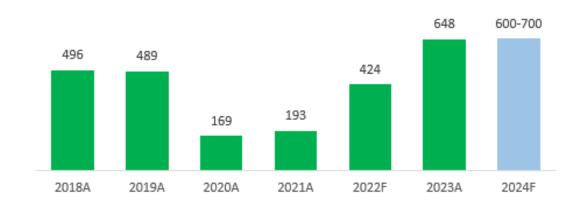
#### Sales Volume (Mt)



#### **Consolidated Planned Strip Ratio (bcm/t)**



#### **Consolidated Capital Expenditure (\$m)**



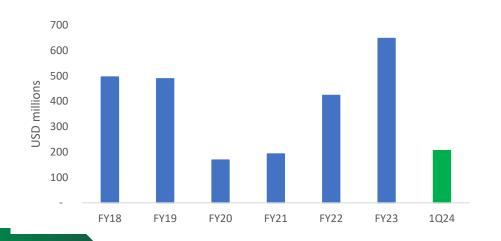
## **Summary of PT Adaro Energy Indonesia Tbk**



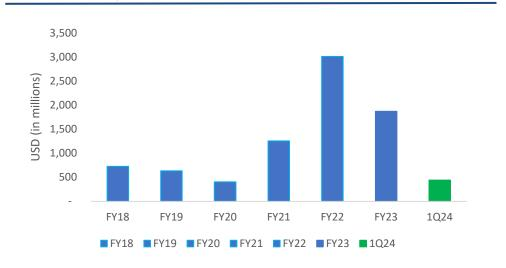
#### **Adaro Group Production and Sales**



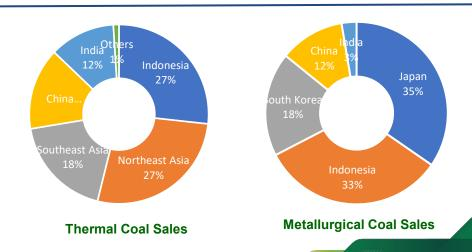
#### **Capital Expenditure**



#### **Core Earnings**



#### Adaro Group Coal Sales by Destination 1Q24



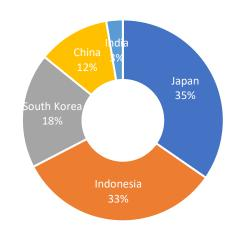
## **Summary of PT Adaro Minerals Indonesia Tbk**



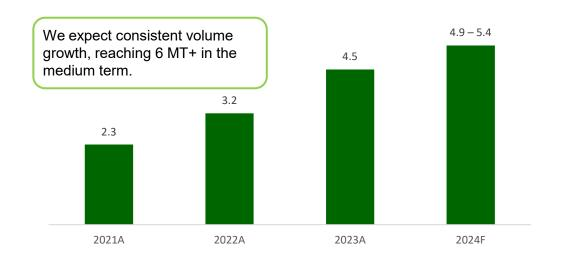
#### **Adaro Minerals Key Financial Highlights**

OPERATIONAL	1Q24	1Q23	Change
Production (Mt)	1.56	1.22	27%
Sales (Mt)	1.05	0.85	24%
Overburden removal (Mbcm)	5.34	3.30	62%
FINANCIAL (\$ thousand)	1Q24	1Q23	Change
FINANCIAL (\$ thousand)  Net Revenue	1Q24 275	1 <b>Q23</b> 238	Change 15%
*		· ·	_
Net Revenue	275	238	15%

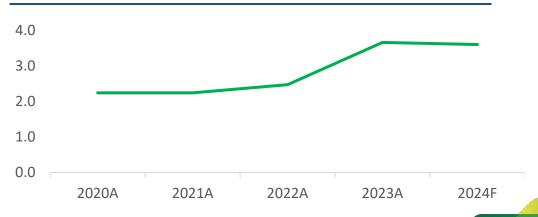
#### Sales by Destination 1Q24



#### **Metcoal Sales Volume (Mt)**



#### **Adaro Minerals Strip Ratio Remains Very Low**

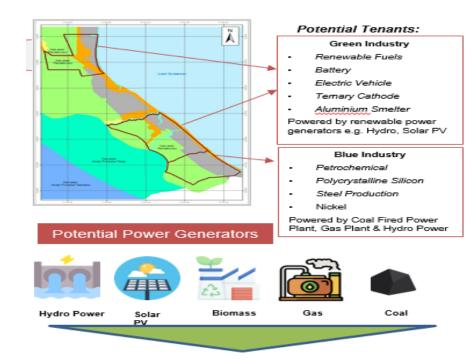


## The World's Largest Green Industrial Park

Strategically located in North Kalimantan



- Located in a very strategic location in terms of export & import, and potential supply of mineral sources and smelting industries
- Total area of 16,000 Ha, consists of 2 (two) large overlay area – 11,500 Ha and 4,700 Ha
- Potential development of a large-scale public port to support the industrial logistics
- Huge potential of hydro power plants development to power the industrial estate



More than 10 GW power potential







## **Aluminium Smelter in Kaltara Industrial Park**

Scope of project is 1.5 Mt of aluminum production









Production capacity: **500,000 tpa aluminum**. Adaro is investing in the smelter's power generation.

Additional production capacity of up to 500,000 tpa aluminum.

Adaro may invest in the smelter's power generation. Power generation will likely be a hybrid of coal and renewables.

Additional capacity of up to 500,000 tpa of Green Aluminum. Adaro plans for this to be powered by hydro.

## **Progress of Aluminum Smelter**

 Smelter: KAI continued to advance the construction of the aluminium smelter. KAI has worked on the completion of soil improvement, piling works, and foundation works in the smelter area.

Jetty: first phase of dredging in jetty area has been completed.

Supporting facilities:

earthwork in the dormitory area was completed, as well as the heavy cargo berthing and the first phase dredging in the jetty area







## Indonesia's Largest Hydro Power Plant









- Planned installed capacity of 1,375 MW, with the potential to generate approximately 9 Terawatt hours (TWh) per annum.
- Located in North Kalimantan, this power plant will provide affordable, reliable, and sustainable energy to support the Kaltara Industrial Park. COD is estimated in 2030.
- Will use the Concrete Faced Rockfill Dam (CFRD), designed with a dam crest height of 235m and crest length of 815m. This hydro power plant will have one of the world's tallest dams.

## One of Indonesia's Largest Wind IPPs







- Planned installed capacity of 70 MW with battery energy storage system (BESS) of 10 MWh.
- Located in South Kalimantan, this power plant will provide affordable sustainable energy to support PLN's grid within South Kalimantan. COD is estimated in 2025.
- This is a consortium made up of Total Eren, PT Adaro Clean Energy Indonesia, and PT PJBI (PLN subsidiary's IPP).

## Integrating the Value Chain for Solar PV and BESS





- Signed MoU to develop the industrialization of solar panel supply chain in Indonesia, which include solar photovoltaic and battery energy storage systems.
- Supporting the government's plan in development of domestic solar power industry and infrastructure.
- This is a consortium made up of PT Adaro Power, PT Medco Power Indonesia, and PT Energi Baru TBS.

## Recently Energized Captive Solar PV

~600 kWp to supply to our mining area





- We have installed 130 kWp PV Rooftop, and another 468 kWp PV Floating (one of the largest operational floating PV in Indonesia)
- The project is expected to generate 156,000 kWh/year and serves a captive market to support Adaro Group's mining operation.
- Environmental impact of this project includes replacing 33,000 liters of diesel per year, and avoiding emission of 98 ton CO2/year.





## **Adaro Energy Indonesia's Performance**





OPERATIONAL	1Q24	1Q23	Change
Production (Mt)	18.07	15.69	15%
Sales (Mt)	16.48	15.72	5%
OB removal (Mbcm)	66.21	68.92	17%
FINANCIAL (\$ millions, unless indicated)	1Q24	1Q23	Change
Revenue	1,443	1,839	-22%
Core Earnings	440	538	-18%
Operational EBITDA	604	726	-17%
Cash	3,164	3,011	5%
Net Debt (Cash)	(1,753)	(1,578)	11%
Capex	206	132	56%
Free Cash Flow	285	522	-45%
Operational EBITDA Margin	42%	40%	2%
Net Debt (Cash) to Equity (x)	Net cash	Net cash	-
Net Debt (Cash) to Last 12 months Operational EBITDA (x)	Net cash	Net cash	-
Cash from Operations to Capex (x)	2.50	(3.01)	-183

## Large Reserves and Diverse Portfolio across Indonesia and Australia



Adaro Indonesia: 88.5% Existina. S Kalimantan sub-bituminous Reserves: 634 Mt Resources: 3.1 Bt

Balangan Coal Companies: S Kalimantan sub-bituminous Reserves 110 Mt Resources: 249 Mt

PT Adaro Minerals Indonesia Tbk (AMI): Central and East Kalimantan Metallurgical coal Reserves: 173 Mt Resources: 975 Mt

MIP: 75% stake S Sumatra sub-bituminous Reserves 202 Mt Resources 297 Mt

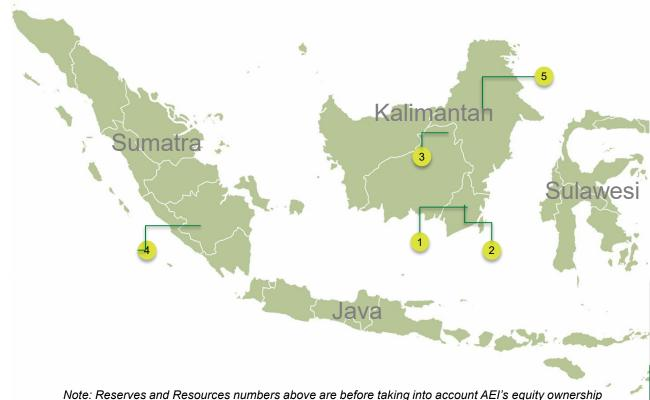
As of 31 December 2023, AEI has more than 4,9 billion tonnes (Bt) of resources and 1.0 Bt of reserves across thermal and metallurgical coal providing us with flexibility in the coal market.

BEP: 18.5% stake with option to acquire 90% E Kalimantan sub-bituminous Resources 3.3 Bt

Kestrel Coal Mine 48% of 80% Queensland, Australia Premium HCC

Reserves: 175 Mt Resources: 411 Mt





## **Regulatory Updates**



#### Conversion of CCOW to IUPK

- Continuation of Al's CCOW.
- Government Regulation (PP No 15 of 2022) stipulates the changes in the commercial terms: royalty rate,
   CIT rate, and additional profit sharing with the regional and central government.

		CCOW	IUPK
1	Royalty rate	13.5%	14% - 28%
2	CIT	45%	22%
3	Non-tax state revenue (government's portion – from net income)		
	- Central Gov't	-	4%
	- Regional Gov't	-	6%

• In line with conversion to IUPK, Al's concession size has been reduced, but does not affect our operation or our reserves.

#### Change in the royalty rate of IUP

• This impacts MIP and Balangan Coal mines, representing approximately 17% of 2022 production. The royalty going forward will be based on HBA pricing and could increase to between 7% - 10.5% from 3% - 5%.

## **Regulatory Updates**



#### Change in the formula of Harga Batubara Acuan (HBA)

- Indonesia has introduced the reformulation of HBA to better reflect the value of Indonesian coal. The new HBA has three coal categories: HBA (6,322 kcal GAR), HBA I (5,200 kcal GAR), and HBA II (4,200 kcal GAR).
- The HBA will be derived from an average of actually traded Indonesian prices 70% is based on the average price of the second and third weeks of the previous month and 30% is based on the average price of the first week of the previous month and the fourth week of the previous two months.

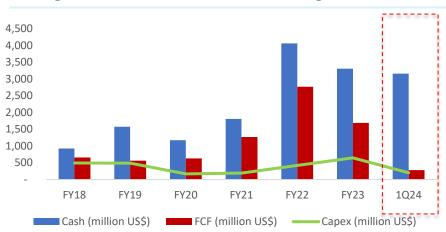
## Solid Financials Backed by Strong Operations



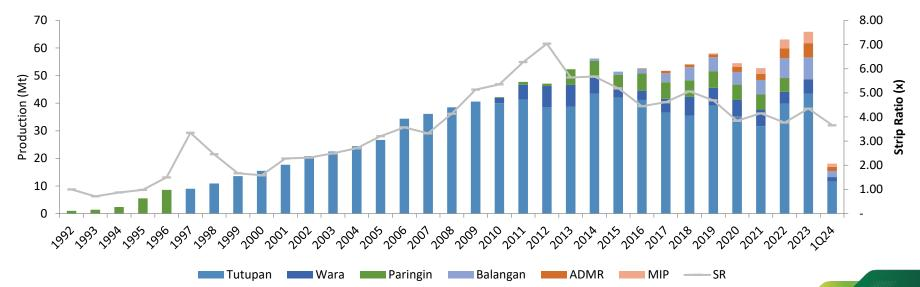
#### Financial position continues to improve



#### Strong cash balance and free cash flow generation



#### **Adaro Historical Production**

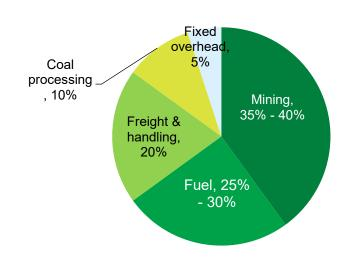


## **Industry Leading Efficiency**

One of the lowest cost operators in Indonesia



#### Adaro's estimated coal cash cost breakdown (1Q24)



#### Electrification to reduce the usage of diesel gensets



#### Strong operational EBITDA generation and healthy operational EBITDA margin

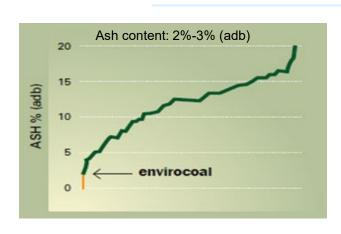


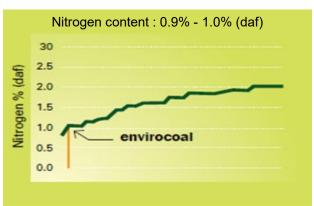
- Consistently delivers on operational EBITDA target and performed in-line with guidance.
- Healthy operational EBITDA margin on the back of better cost control from integrated business model.

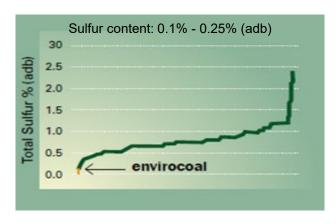
## Well Positioned Product and Strong Customer Base Focused on Asia



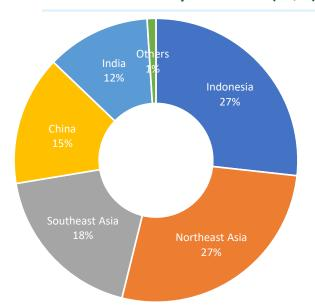
#### Envirocoal is among the lowest pollutant content coal in the seaborne market



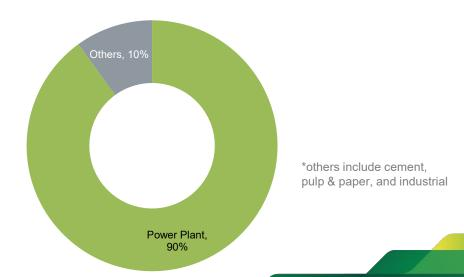




Thermal Coal Sales by Destination (1Q24)



Customer type by volume (1Q24)



# **Operates Mining Services and Logistics to Ensure Operational Excellence**



Key part of our vertical integration.

Ensures operational excellence, productivity improvement and timely reliable delivery to customers.

Stable profitability margin buffer against the volatility in coal price.

Focus on providing services for companies in the Adaro Group.



		Units	1Q24	1Q23	1Q24 vs 1Q23
SIS	Overburden Removal	Mbcm	43.38	44.55	-3%
313	Coal Transport to Port	Mt	16.42	14.80	11%
MBP	Coal barging	Mt	16.62	15.00	11%

## One of Indonesia's largest IPPs

Adaro Power's gross power generation capacity stands at 2,260 MW





Makmur Sejahtera Wisesa – CFPP			
Size / Tech.	2 x 30 MW CFB technology		
Shareholders	100% Adaro Power		
COD	#1 Jun 2013, #2 Feb 2014		
Availability Factor	99.9% (Avg. 1Q24)		
Adaro Mining Electrification	Current: 11.7 MW Plan: additional 17.9 MW		



	Makmu	r Sejahtera Wisesa – Solar PV
	Size	130 kWp + 467 kWp
	Shareholder	100% Adaro Power
	COD	Q3 2018 (for 130 kWp) & 467 kWp COD 27 December 2021
	Project cost	USD 800,000 (approx.)
,	Electricity produced	212.53 MWh (1Q24)



Tanjung Power Indonesia – CFPP			
Size / Tech.	2 x 100 MW CFB technology		
Shareholders	65% AP, 35% Korea EWP		
Project cost	USD 545 million		
COD	2019		
Availability Factor	84.16% (Avg. 1Q24)		



Bhi	masena Power Indonesia – CFPP
Size / Tech.	2 x 1,000 MW Ultra Super Critical
Shareholders	34% AP, 34% JPower, 32% Itochu
Project cost	USD 4.2 billion
Availability Factor	97.11% (Avg. 1Q24)

Apart from improving the performance of its already-operated power plants and completing the construction, Adaro Power continues to study renewable power projects such as biomass, wind power, and solar PV to support PLN through unsolicited proposal and tenders. Adaro Power is also in the process of developing captive use power generation projects for the Group's other business units such as IBT (Genset & Solar PV) and ADMR (Mini-hydro)

## **Owns & Operates 1,670 lps of Water Treatment Plants**



#### Also Supports Mining Operations through Slurry Management Business Unit



#### **Dumai Tirta Persada**

Location : Dumai, Riau

Size : 450 lps Adaro Shares : 49%

Status : First phase

(50 lps) completes



#### **Grenex Tirta Mandiri**

Location : Bekasi, West Java

Size : 200 lps Adaro Shares : 49%

Status : Started construction



#### Drupadi Tirta Gresik

Location : Gresik, East Java

Size : 400 lps Adaro Shares : 100%

Status : In operation since 2012



#### **Adaro Wamco Prima**

Location : Tanjung,

South Kalimantan

Business : Mining pump services

Adaro Shares : 60% Status : Operation



#### Drupadi Tirta Intan

Location : Banjar, South Kalimantan

Size : 500 lps Adaro Shares : 100%

Status : In operation since 2012





#### Adaro Tirta Mentaya

Location : Sampit, Central Kalimantan

Size : 320 lps (contract), 400 lps (capacity)

Adaro Shares : 90%

Status : In operation upto 250 lps



Adaro Water is currently in the process to achieve operational excellence through continuous improvement in its operating subsidiaries, including WTPs operations and slurry pumps operations. Meanwhile, on the construction side, Adaro Water continues to ensure that the project can achieve its goals in terms of schedule, budget & quality. From business development perspective, Adaro Water continues to actively seeking for new projects through PPP, non PPP and acquisition.





PT Adaro Minerals Indonesia Tbk (IDX:ADMR)

### Adaro Minerals Indonesia at a Glance



Indonesia's leading metallurgical coal producer with low-cost, efficient operation supported by Adaro Group's integrated supply chain network



Five CCoW holders located in Central and East Kalimantan, Indonesia.



Large coal reserves and resources base which supports long-term sustainable growth.

Coal reserves: 173.0 Mt. Coal resources: 975.6 Mt.



Coal production in FY22 reached 3.37 Mt, and in FY23 coal production reached 5.11 Mt (▲ 52% y-o-y). Aiming at 6 Mtpa in 2025.



**Strong demand profile** from blue-chip steel companies. Current customers are located in China, Japan and Indonesia.



Offers coal **supply diversification** for customers in a market dominated by Australia, Canada and the US.

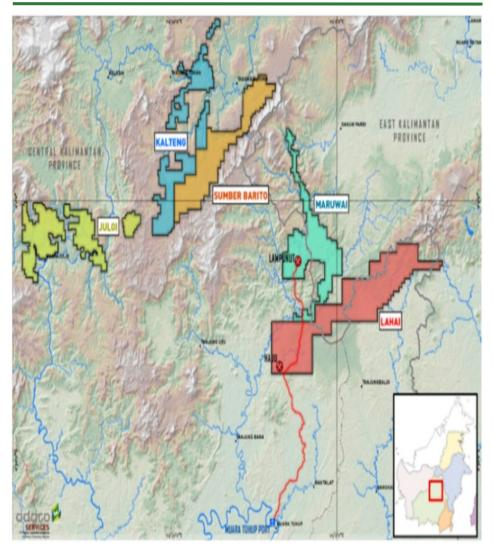


Close proximity to key markets offers customers with more **competitive cost** and shorter transportation time.

## **Company Overview**

# adaro MINERALS

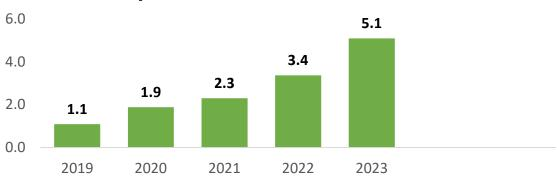
#### **CCoWs Locations**



#### **Coal Resources and Reserves**

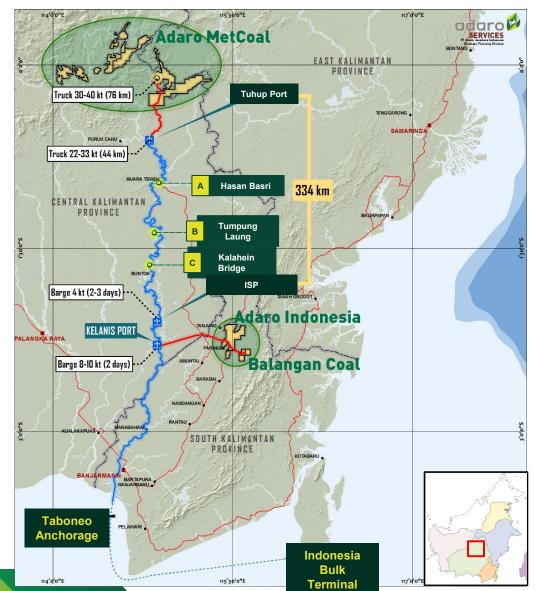
Company / Locality	Total Coal Reserves (Mt)	Total Coal Resources (Mt)	Compliance Standard
LC - Haju (Metallurgical)	2.0	4.0	JORC
MC - Lampunut (Metallurgical )	92.2	101.4	JORC
JC - Juloi Northwest (Metallurgical)	-	629.9	JORC
JC - Bumbun (Metallurgical)	55.5	174.5	JORC
KC - Luon (Metallurgical)	17.7	50.9	JORC
SBC - Dahlia Arwana (Metallurgical)	5.6	15.0	JORC
TOTAL	173.0	975.6	

#### Coal production (in million tonnes)



# Supply Chain: from Coal Terminal to Vessel Loading Points







#### **Barge-to-Vessel (Taboneo)**

- Safe for loading for a wide range of vessel sizes
- Floating Office at Permata Barito



#### Barge-to-Barge

 Barge-to-Barge transfers are done at Taboneo and North Kelanis using FC



#### **Indonesia Bulk Terminal**

- Located at Pulau Laut, Southeastern coast of South Kalimantan.
- 11 Mtpa capacity
- Up to 82kt DWT
- Dedicated stockpiles of 640kt





Sustainability and Green Initiatives

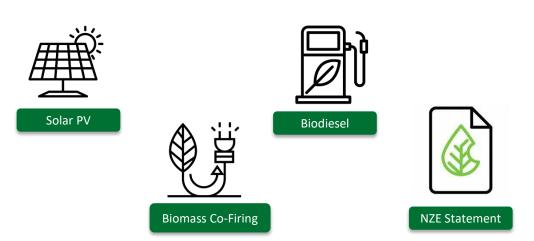
## **Balance of People, Planet and Purpose**



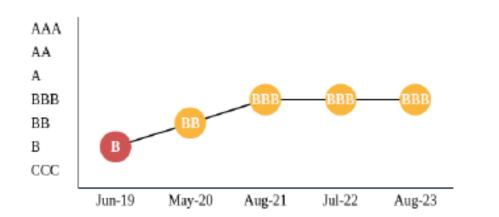
#### **Key programs in Corporate Social Responsibility**



#### **Green Initiatives**



#### **MSCI ESG Rating History**



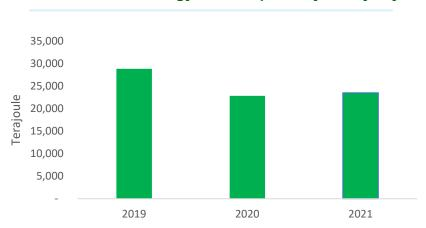
#### Sixth PROPER Gold Award



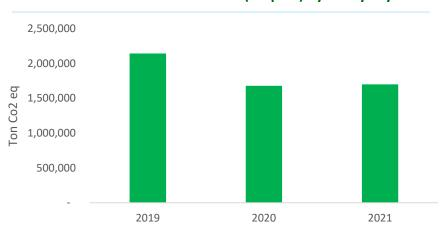
## **Improving Environmental Performance**



#### Reduced total energy consumption by 21% y-o-y



#### ...and reduced GHG emission (scope 1) by 22% y-o-y



#### Innovative projects to improve efficiency and environmental performance

Fleet Management System reduces queueing time and energy used





Kelanis Smart Inverter Solar Cell reduces diesel usage and CO2 emission

## **Ecosystem Restoration and Carbon Capture**







Through Adaro Land Pillar, we have subsidiaries which own forest management permits for ecosystem restoration and forest management permits for carbon absorption.

PT Alam Sukses Lestari holds license to use timber product – ecosystem restoration in natural forest which allows restoration of forest ecosystem to achieve balanced biodiversity.

PT Hutan Amanah Lestari holds license for utilization of carbon absorption and is one of the largest holders of such license in Indonesia. We expect that once operational, carbon trading will be the main business of this company.

## **Awards and Recognitions**



2014

PROPER green award

Ministry of Environment & Forestry

Aditama gold award

For environmental excellence in the coal sector
Ministry of Energy & mineral resources

Bronze sustainability award

For sustainable investment
RobecoSAM

2015

PROPER green award

Ministry of Environment & Forestry

Cultural based community empowerment award

Awards in several categories Corporate Forum for Community Development & Ministry of Human Dev

Bakti Husada award

For community health development
Ministry of Health

2016

PROPER green award

Ministry of Environment & Forestry

Global CSR bronze award

For community-led sanitation
Annual Global CSR & Summit

Padmamitra award

For poverty alleviation
Ministry of Social Affairs

2017

PROPER green award

Ministry of Environment & Forestry

Aditama gold award

For environment excellence in the coal sector Ministry of Energy & mineral resources

Best of environmental management & safety award Ministry of Energy & mineral resources 2018

PROPER green award

Ministry of Environment & Forestry

Aditama gold award

For environment excellence in the coal sector Ministry of Energy & mineral resources

Best of coal mining service business management & safety award

Ministry of Energy & mineral resources

2019

PROPER gold award

Ministry of Environment & Forestry

Global CSR award, one gold and two silver

For early childhood education program, CSR Leadership and environmental excellence in leader program.

Annual Global CSR & Summit

2020

PROPER gold award

Ministry of Environment & Forestry

MSCI ESG Ratings upgraded to BB

Charity and Community Impact

Coaltrans Asia

**MSCI** 

Best Implementation of Good Mining Practices MoEMR

2021

PROPER gold award

Ministry of Environment & Forestry

MSCI ESG Ratings upgraded to BBB

MSCI

Best Environmental
Excellence Award - Silver
Global CSR Summit & Awards

Aditama award Good mining practices MoEMR 2022

PROPER gold award

Ministry of Environment & Forestry

Global CSR Gold Award

For Excellence in Provision of Literacy and Education Annual Global CSR & Summit

**Green Initiative Award** 

Recognizing the company's initiatives to diversify and increase share of new and renewable energy
Katadata

2023

PROPER gold award

Ministry of Environment & Forestry

Subroto award

For Most Innovative Community Development Ministry of Energy & mineral resources

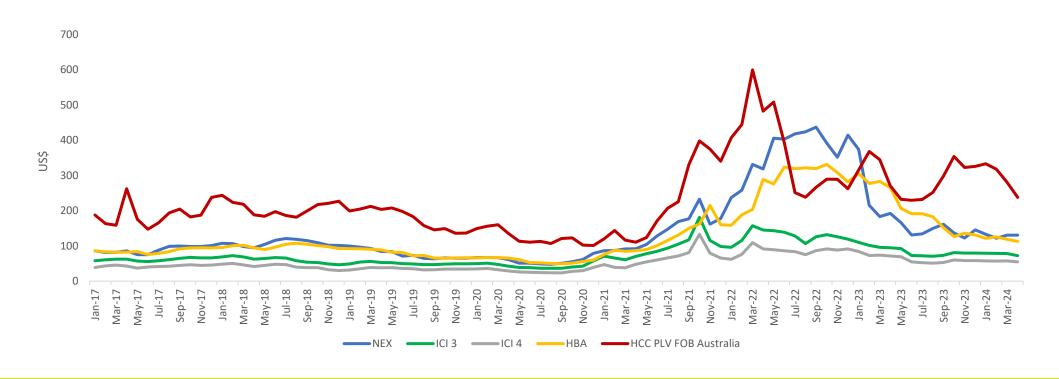
Listed on Forbes's World Best Employers 2023

Forbes' Global List



## **Prices Remain Near Historical Highs**



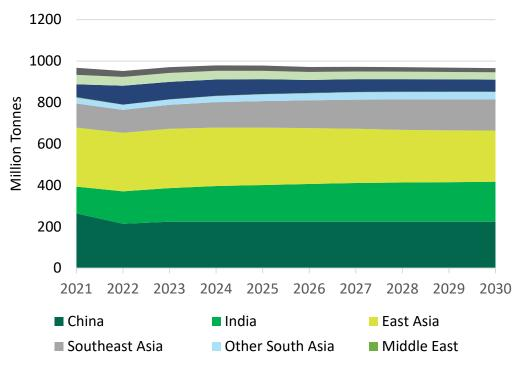


- Prices continue to fluctuate.
- Demand from China has supported Indonesian thermal coal imports.
- Indonesian coal demand is still expected to be high due to its competitiveness and unique characteristics.
- The year-to-date average of Premium low-volatile hard coking coal FOB Australia price declined by 19% year-on-year, but remain well supported, reaching nearly US\$300/mt on average.

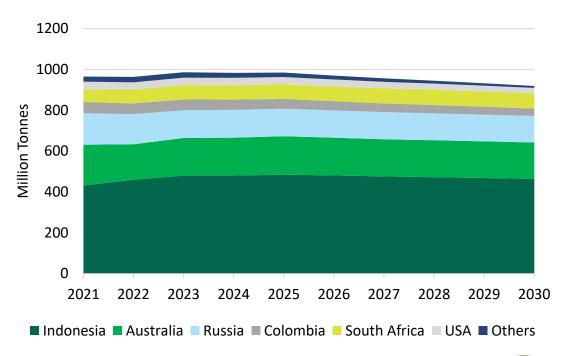
## Seaborne Thermal Coal Demand and Supply Outlook



#### Global thermal coal imports demand (Mt)



#### Global thermal coal supply (Mt)



Sources: Adaro Analysis

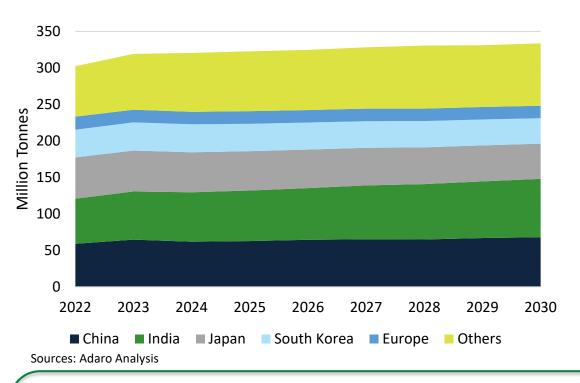
- Coal remains as significant part of energy mix in emerging economies in Asia
- Despite push towards renewable energy, emerging economies in Asia still rely on coal for electricity generation due to its availability and affordability.
- As the world aims to reduce carbon emission, demand for coal will be affected.



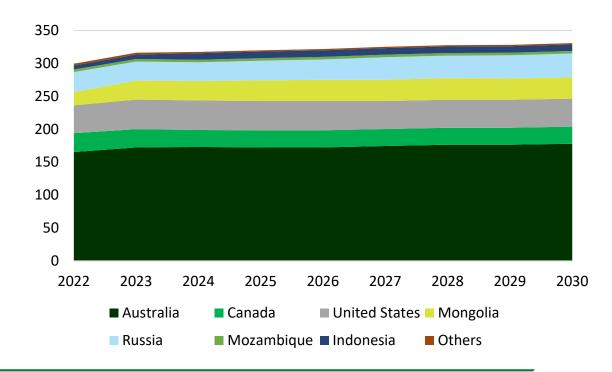
## Seaborne Metallurgical Coal Demand and Supply Outlook



#### Global metallurgical coal imports demand (Mt)



#### Global metallurgical coal supply (Mt)



#### Underinvestment and Robust Demand expected to lead to Undersupplied market



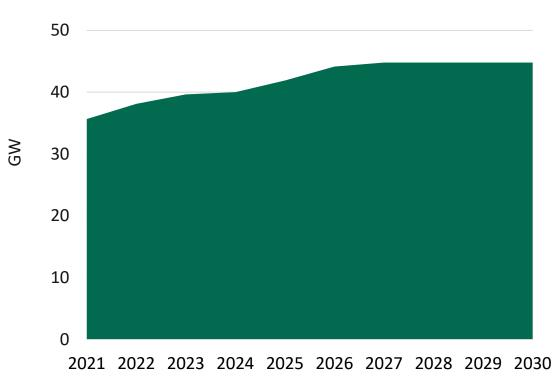
- The long-term outlook shows a positive and stable growth of demand and supply.
- India to be the main driver of growth for the next decade, outpacing China and Japan.
- Australia continues to be the main supplier in seaborne market, but supply growth will be constrained due to underinvestment in some supplying countries.

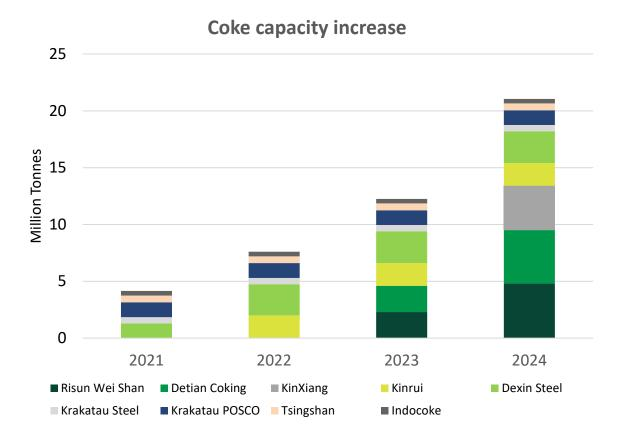
## **Indonesian Long-Term Demand Remains Robust**



Supported by growing downstream activities in Indonesia

#### **Coal Fired Power Plant Capacities in 2021 - 2030**





Source: RUPTL 2021 - 2030, ESDM 2022, APBI

- CFPP capacity continues to increase to support the transition in minerals processing and refinery in Indonesia.
- Indonesia coke capacities are expected to reach 21 Mt in 2024, which translates to 35 Mt of metallurgical coal consumption.



## Thank you